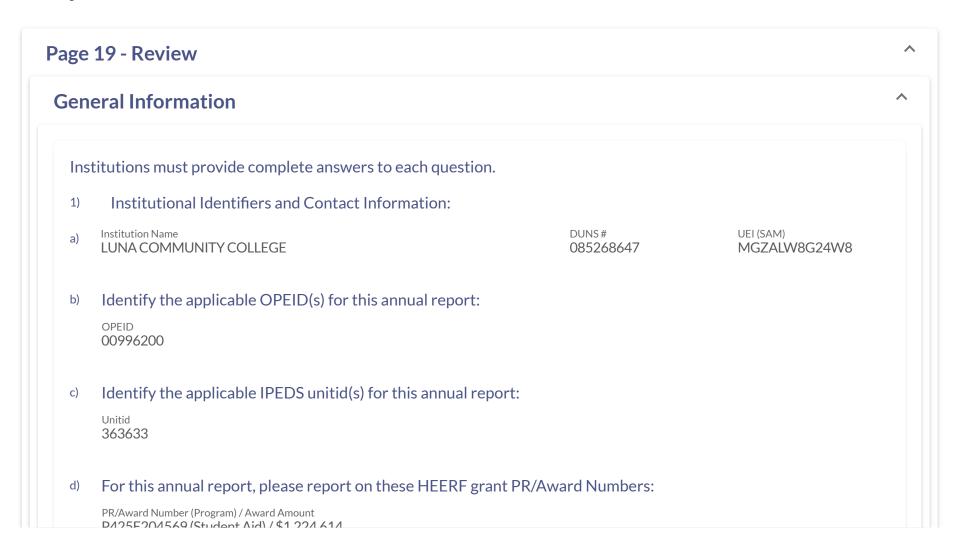
ESF / ESF Reporting / HEER - 085268647 - Year Three - Page 19 - Review

HEER

# Recipient Reporting Data Collection - Year Three

Submitted: gamartinez@luna.edu - 3/24/2023, 5:39:20 PM



2) Did you expend all of your HEERF I, II, & III funds available prior to the end of the reporting period, making this your final annual report?



If your institution did not expend all available HEERF grant funds by the end of the reporting period, and will not have any HEERF expenditures to report after the current reporting period, please respond "YES" indicating that this will be your final annual report.

#### **Websites**

^

- 3) Reporting on institution websites:
- a) HEERF quarterly reporting webpage URL:

Quarterly Reporting URL https://luna.edu/cares

Student and Institutional Portion Reporting: Provide all active website URLs posted by your campus, or by the institution on behalf of your campus(es), as required by the public posting requirement from the May 13, 2021 notice in the Federal Register<sup>2</sup> for the student and institutional portion including any active URLs that provide archived information.<sup>3</sup>

Student and Institutional Portion URL https://luna.edu/cares

<sup>&</sup>lt;sup>2</sup>See https://www.federalregister.gov/d/2021-10196

<sup>&</sup>lt;sup>3</sup>Include active landing/portal page(s) for quarterly reporting webpage(s). In addition, report any active quarterly reporting webpage(s) not referenced or linked from landing or portal pages including those that were published prior to quarterly reporting guidance

(https://www2.ed.gov/about/offices/list/ope/heerfquarterlyreport2022.pdf)

# **How Aid Helped**



a) HEERF enabled my institution to continue offering planned programs (i.e., programs of study listed in our course catalog) that were at risk of discontinuation due to pandemic-related factors

C: 1 !!	Б.	N			h 1 / A		
Strongly disagree	Disagree	Neutral	Agree	Strongly agree	N/A	Unable to Determine	

b) HEERF enabled my institution to keep student net prices similar to pre-pandemic levels

Strongly disagree	Disagree	Neutral	Agree	Strongly agree	N/A	Unable to Determine
-------------------	----------	---------	-------	----------------	-----	---------------------

Net price refers to costs covered by students and their families and is calculated by adding tuition, fees, books, supplies, and living costs and subtracting grant and/or scholarship aid (e.g., Pell grants, school-based grants, merit scholarships)

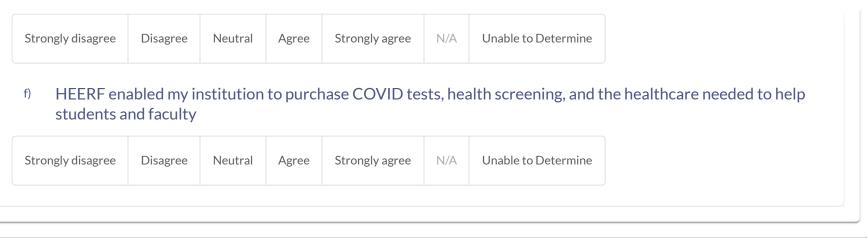
c) HEERF enabled my institution to keep students enrolled by providing them with electronic devices and Internet access

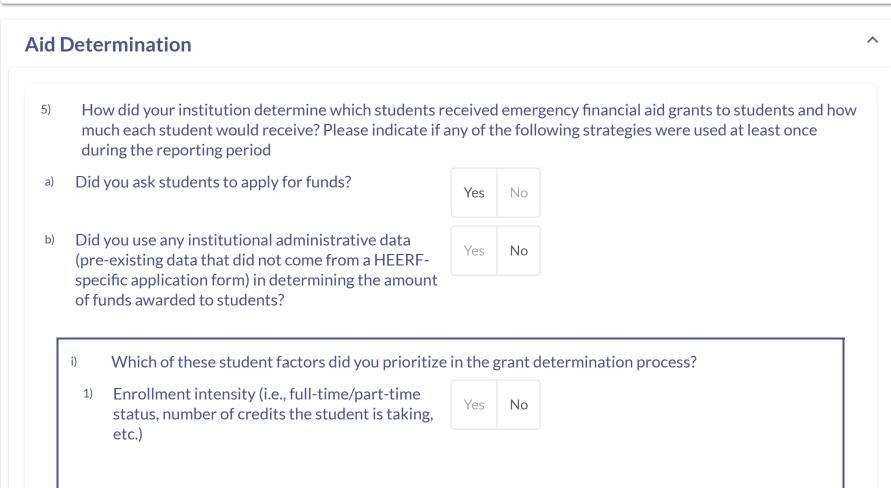
Strongly disagree Disag	ee Neutral	Neutral Agree	Strongly agree	N/A	Unable to Determine
-------------------------	------------	---------------	----------------	-----	---------------------

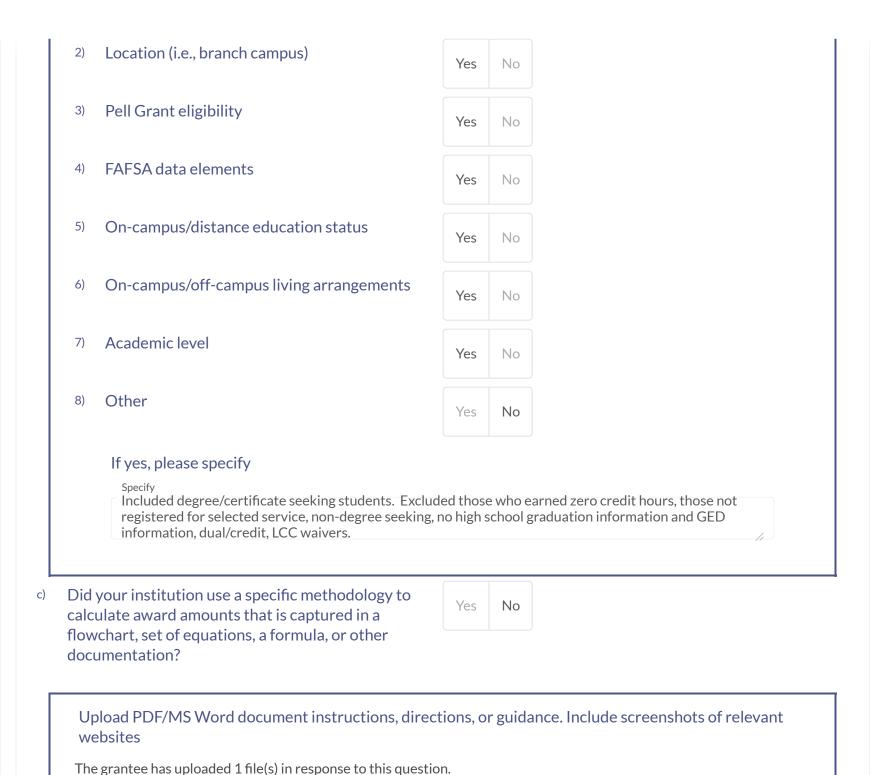
d) HEERF enabled my institution to keep students enrolled who were at risk of dropping out due to pandemicrelated factors by providing direct financial support to students

Strongly disagree	Disagree	Neutral	Agree	Strongly agree	N/A	Unable to Determine
-------------------	----------	---------	-------	----------------	-----	---------------------

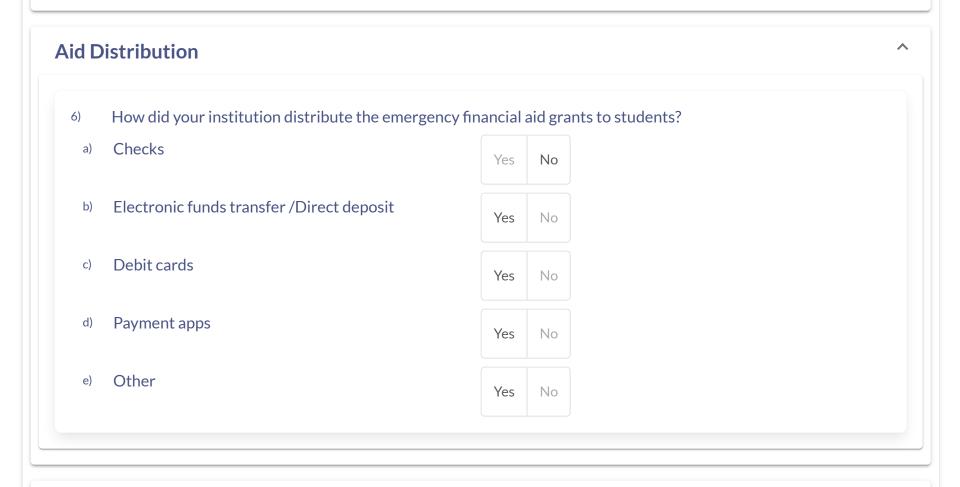
e) HEERF enabled my institution to keep faculty, staff, employees, and contractors at full salary levels who were at risk of unemployment due to pandemic-related factors

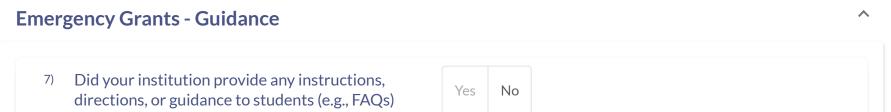












about the emergency financial aid grants upon disbursement?

Upload PDF/MS Word document instructions, directions, or guidance. Include screenshots of relevant websites

The grantee has uploaded 1 file(s) in response to this question.

File Name	Size	Last Modified
student letter.pdf	227.1 KB	3/24/2023, 5:28:58 PM

 $\wedge$ 

# **Emergency Grants - Counts, Student, and Institution Funds**

What percentage of students received emergency grants and how much did students receive in emergency grants by fund type and student type?

**Note:** Institutions must provide complete answers to each question.

a) Complete the following table:

When IPEDS definitions apply (categories labeled with "(IPEDS categories)" in the form), use the same category for each student that is used to report to IPEDS. For the second and third annual HEERF reports (reporting on calendar years 2021 and 2022 in early 2022 and early 2023 respectively), if a student is not reported to IPEDS, for example because they are not enrolled for credit in courses that could lead to an award, then report that student under "Students not categorized in IPEDS." In the fourth, and fifth annual HEERF reports "Students not categorized in IPEDS" will no longer be an option in the form and institutions will need to track all of their students (regardless of if they would be included in IPEDS enrollment counts) and categorize them using the IPEDS classification methodology

Emergency Financial Aid Grants Awarded to Students: Report only disbursements related to Emergency Financial Aid Grants including using those grants to satisfy outstanding accounts. Any disbursements unrelated to Emergency Financial Aid Grants should not be included in the reported expenditures

	Undergraduate <sub>6</sub> full-time <sub>8</sub> Pell grant recipients <sub>9</sub>	Undergraduate <sub>6</sub> full-time <sub>8</sub> Non- Pell grant recipients <sub>10</sub>	Undergraduate <sub>6</sub> part-time Pell  grant recipients	Undergraduate <sub>6</sub> part-time Non- Pell grant recipients	Graduate full-time recipients	Graduate part-time recipients	Other <sub>7</sub>	То
Number of Students How many students were enrolled? (unduplicated count for the reporting period)	Number	Number	Number	Number	Number	Number	Number	Tota
	174	136	93	718	O	O	O	1,1:
Number of HEERF Student Recipients - Emergency Grants to Students (unduplicated) How many students received HEERF emergency financial aid grants? (unduplicated across all HEERF sections)	Number	Number	Number	Number	Number	Number	Number	Tota
	100	22	48	13	O	O	O	183

	Undergraduate <sub>6</sub> full-time <sub>8</sub> Pell grant recipients <sub>9</sub>	Undergraduate <sub>6</sub> full-time <sub>8</sub> Non- Pell grant recipients <sub>10</sub>	Undergraduate <sub>6</sub> part-time Pell  grant recipients	Undergraduate <sub>6</sub> part-time Non- Pell grant recipients	Graduate full-time recipients	Graduate part-time recipients	Other <sub>7</sub>	То
HEERF (a)(1) Student Aid Portion Amount Disbursed What was the amount disbursed directly to students as Emergency Financial Aid Grants?	Amount	Amount	Amount	Amount	Amount	Amount	Amount	Tota
	\$ 127,275.00	\$ 25,900.00	\$ 33,425.00	\$ 6,650.00	\$0.00	\$ 0.00	\$ 0.00	\$19
HEERF (a)(1) Student Aid Portion Amount Disbursed What was the amount of Emergency Financial Aid Grants applied to satisfy student's outstanding account balance upon receiving	Amount	Amount	Amount	Amount	Amount	Amount	Amount	Tota
	\$ 0.00	\$ 0.00	\$ 0.00	\$ 0.00	\$ 0.00	\$ 0.00	\$ 0.00	\$0.0

	Undergraduate <sub>6</sub> full-time <sub>8</sub> Pell grant recipients <sub>9</sub>	Undergraduate <sub>6</sub> full-time <sub>8</sub> Non- Pell grant recipients <sub>10</sub>	Undergraduate <sub>6</sub> part-time Pell  grant recipients	Undergraduate <sub>6</sub> part-time Non- Pell grant recipients	Graduate full-time recipients	Graduate part-time recipients	Other <sub>7</sub>	То
affirmative written consent from students to do so? If funds were not used for this purpose, report \$0. Include only amounts that benefited students who directly received Emergency Financial Aid Grants.								
HEERF (a)(1) Institutional Portion Amount Disbursed What was the amount disbursed directly to students as Emergency	Amount \$ 0.00	Amount \$ 0.00	Amount \$ 0.00	Amount \$ 0.00	Amount \$ 0.00	Amount \$ 0.00	Amount \$ 0.00	Tota \$0.0

	Undergraduate <sub>6</sub> full-time <sub>8</sub> Pell grant recipients <sub>9</sub>	Undergraduate <sub>6</sub> full-time <sub>8</sub> Non- Pell grant recipients <sub>10</sub>	Undergraduate <sub>6</sub> part-time Pell  grant recipients	Undergraduate <sub>6</sub> part-time Non- Pell grant recipients	Graduate full-time recipients	Graduate part-time recipients	Other <sub>7</sub>	То
Financial Aid Grants?								
HEERF (a)(1) Institutional Portion Amount Disbursed What was the amount of Emergency Financial Aid Grants applied to satisfy student's outstanding account balances upon receiving affirmative written consent from students to do so? If funds were not used for this purpose, report \$0.	Amount \$ 0.00	Amount \$ 0.00	Amount \$ 0.00	Amount \$ 0.00	Amount \$ 0.00	Amount \$ 0.00	Amount \$ 0.00	Tota \$O.0

	Undergraduate <sub>6</sub> full-time <sub>8</sub> Pell grant recipients <sub>9</sub>	Undergraduate <sub>6</sub> full-time <sub>8</sub> Non- Pell grant recipients <sub>10</sub>	Undergraduate <sub>6</sub> part-time Pell  grant recipients	Undergraduate <sub>6</sub> part-time Non- Pell grant recipients	Graduate full-time recipients	Graduate part-time recipients	Other <sub>7</sub>	То
Include only								
amounts that								
benefited								
students who								
directly								
received								
Emergency								
Financial Aid								
Grants.								
If funds were used								
to discharge								
account balances								
as lost revenue								
using institutional								
funds without								
affirmative written consent, do not								
report here, report								
in 9b as unpaid								
student accounts								
receivable or other								
student account								
debts.								

<sup>&</sup>lt;sup>6</sup>For students in both undergraduate and graduate categories, classify as a graduate student.

<sup>&</sup>lt;sup>7</sup>Students that are not considered undergraduate or graduate students, for example, non-credit students.

<sup>&</sup>lt;sup>8</sup>For students who had multiple enrollment intensities, classify as full-time.

<sup>&</sup>lt;sup>9</sup>Designate the student as a Pell grant recipient if the student was a Pell grant recipient at any time within the applicable reporting period.

# **Emergency Grants - (a)(2), (a)(3), and (a)(4) Funds**

#### ~

# **Emergency Grants - Min/Max, Calculated Totals, and Averages**



What percentage of students received emergency grants and how much did students receive in emergency grants by fund type and student type?

**Note:** Institutions must provide complete answers to each question.

a) Complete the following table:

When IPEDS definitions apply (categories labeled with "(IPEDS categories)" in the form), use the same category for each student that is used to report to IPEDS. For the second and third annual HEERF reports (reporting on calendar years 2021 and 2022 in early 2022 and early 2023 respectively), if a student is not reported to IPEDS, for example because they are not enrolled for credit in courses that could lead to an award, then report that student under "Students not categorized in IPEDS." In the third, fourth, and fifth annual HEERF reports "Students not categorized in IPEDS" will no longer be an option in the form and institutions will need to track all of their students (regardless of if they would be included in IPEDS enrollment counts) and categorize them using the IPEDS classification methodology

Emergency Financial Aid Grants Awarded to Students: Report only disbursements related to Emergency Financial Aid Grants including using those grants to satisfy outstanding accounts. Any disbursements unrelated to Emergency Financial Aid Grants should not be included in the reported expenditures

	Undergraduate <sub>6</sub> full-time <sub>8</sub> Pell grant recipients <sub>9</sub>	Undergraduate <sub>6</sub> full-time <sub>8</sub> Non- Pell grant recipients <sub>10</sub>	Undergraduate <sub>6</sub> part-time Pell  grant recipients	Undergraduate <sub>6</sub> part-time Non- Pell grant recipients	Graduate full-time recipients	Graduate part-time recipients	Other <sub>7</sub>	Total
Minimum and maximum award Minimum (non-zero amount)	Amount	Amount	Amount	Amount	Amount	Amount	Amount	Overall
	\$ 700.00	\$ 700.00	\$ 175.00	\$ 175.00	\$ 0.00	\$ 0.00	\$ 0.00	\$175.0

	Undergraduate <sub>6</sub> full-time <sub>8</sub> Pell grant recipients <sub>9</sub>	Undergraduate <sub>6</sub> full-time <sub>8</sub> Non- Pell grant recipients <sub>10</sub>	Undergraduate <sub>6</sub> part-time Pell  grant recipients	Undergraduate <sub>6</sub> part-time Non- Pell grant recipients	Graduate full-time recipients	Graduate part-time recipients	Other <sub>7</sub>	Total
combined (combined across HEERF funds) amount awarded to any one student who received any HEERF funds.								
Minimum and maximum award Maximum combined (combined across HEERF funds) amount awarded to any one student who received	Amount \$ 2,100.00	Amount \$ 1,575.00	Amount \$ 1,400.00	Amount \$ 1,550.00	Amount \$ 0.00	Amount \$ 0.00	Amount \$ 0.00	Overall \$2,100.

	Undergraduate <sub>6</sub> full-time <sub>8</sub> Pell grant recipients <sub>9</sub>	Undergraduate <sub>6</sub> full-time <sub>8</sub> Non- Pell grant recipients <sub>10</sub>	Undergraduate <sub>6</sub> part-time Pell  grant recipients	Undergraduate <sub>6</sub> part-time Non- Pell grant recipients	Graduate full-time recipients	Graduate part-time recipients	Other <sub>7</sub>	Total
any HEERF funds.								
HEERF Amount of Grants Disbursed What was the amount of grants disbursed to students through all HEERF funds?	Amount \$127,275.00	Amount \$25,900.00	Amount \$33,425.00	Amount \$6,650.00	Amount \$0.00	Amount \$0.00	Amount \$0.00	Total \$193,2
Average HEERF Amount Awarded Among students who received HEERF emergency financial aid grants, what was	Amount \$1,272.75	Amount \$1,177.27	Amount \$696.35	Amount \$511.54	A	A	A	Total \$1,056.

	Undergraduate <sub>6</sub> full-time <sub>8</sub> Pell grant recipients <sub>9</sub>	Undergraduate <sub>6</sub> full-time <sub>8</sub> Non- Pell grant recipients <sub>10</sub>	Undergraduate <sub>6</sub> part-time Pell  grant recipients	Undergraduate <sub>6</sub> part-time Non- Pell grant recipients	Graduate full-time recipients	Graduate part-time recipients	Other <sub>7</sub>	Total
the average award amount per student?								

<sup>&</sup>lt;sup>6</sup>For students in both undergraduate and graduate categories, classify as a graduate student.

# **Emergency Grants - Title IV**

What percentage of students received emergency grants and how much did students receive in emergency grants by fund type and student type?

**Note:** Institutions must provide complete answers to each question.

b) Among the students enrolled in your institution, how many were NOT Title IV eligible throughout their enrollment during the reporting period?

Enrolled Students Not Eligible 878

Based on the Department's Final Regulations issued on May 14, 2021 (86 FR 26608, available at https://www.federalregister.gov/d/2021-10190), students are not required to be eligible for Title IV student financial aid in order to receive HEERF emergency financial aid grants. Title IV eligibility for this question is

<sup>&</sup>lt;sup>7</sup>Students that are not considered undergraduate or graduate students, for example, non-credit students.

<sup>&</sup>lt;sup>8</sup>For students who had multiple enrollment intensities, classify as full-time.

<sup>&</sup>lt;sup>9</sup>Designate the student as a Pell grant recipient if the student was a Pell grant recipient at any time within the applicable reporting period.

<sup>&</sup>lt;sup>10</sup>Includes non-FAFSA filers.

based on the number of students for whom the institution has received an Institutional Student Information Record (ISIR) plus the number of students who completed any alternative form developed by the institution. In reporting these data, students should be classified as Title IV eligible if they were determined to be Title IV eligible at any point during the reporting period.

- The percentage of students enrolled in your institution who were NOT Title IV eligible throughout their enrollment during the reporting period is Percentage of Enrolled Students Not Eligible 78.32%
- c) Among students who received emergency financial aid grants, how many were NOT Title IV eligible throughout their enrollment during the reporting period?

  Students Not Eligible Who Received Grants
  - The percentage of students who received emergency financial aid grants who were not Title IV eligible throughout their enrollment during the reporting period is

    Percentage of Students Not Eligible Who Received Grants
    0.00%

## **Emergency Grants - Race/Ethnicity**

What percentage of students received emergency grants and how much did students receive in emergency grants by fund type and student type?

**Note:** Institutions must provide complete answers to each question.

d) What number of students were enrolled, what number received emergency grants, and how much grant aid did the students receive by IPEDS race/ethnicity categories?

Race/Ethnicity (IPEDS categories)	Enrolled student count (unduplicated)	Number of students who received at least one Emergency Financial Aid Grant (unduplicated)	What was the total amount of Emergency Financial Aid Grants disbursed to students through all HEERF funds?	Average HEERF Amount Awarded
American Indian or Alaska	Count	Number	Amount	Amount
Native	21	6	\$ 7,175.00	\$1,195.83
Asian	Count	Number	Amount	Amount
	8	2	\$ 2,975.00	\$1,487.50
Black or African American	Count	Number	Amount	Amount
	27	2	\$ 2,100.00	\$1,050.00
Hispanic/Latino	Count	Number	Amount	Amount
	905	154	\$ 163,325.00	\$1,060.55
Native Hawaiian or Other	Count	Number	Amount	Amount
Pacific Islander	3	O	\$ 0.00	
White	Count	Number	Amount	Amount
	141	17	\$ 16,450.00	\$967.65
Two or more races				

	Count 2	Number 0	Amount \$ 0.00	A
Race/ethnicity unknown	Count 14	Number 2	Amount \$ 1,225.00	Amount \$612.50
Nonresident alien	Count O	Number O	Amount \$ 0.00	Amount
Students not categorized in IPEDS	Count O	Number O	Amount \$0.00	Amount

# **Emergency Grants - Gender and Age**

What percentage of students received emergency grants and how much did students receive in emergency grants by fund type and student type?

 $\textbf{Note:} \ Institutions \ must \ provide \ complete \ answers \ to \ each \ question.$ 

e) What number of students were enrolled, what number received emergency grants, and how much grant aid did the students receive by IPEDS gender categories?

Gender/Age (IPEDS categories)	Enrolled student count (unduplicated)	Number of students who received at least one Emergency Financial Aid Grant (unduplicated)	What was the total amount of grants disbursed to students through all HEERF funds?	Average HEERF Amount Awarded	
Men					

Women	Count	Number	Amount	Amount
	428	50	\$ 45,675.00	\$913.50
	Count	Number	Amount	Amount
	693	133	\$ 147,575.00	\$1,109.59
Students not categorized in IPEDS	Count O	Number O	Amount \$ 0.00	Amount

What number of students were enrolled, what number received emergency grants and how much grant aid did the students receive by IPEDS age categories?

Institutions should follow IPEDS Fall enrollment guidelines (https://nces.ed.gov/ipeds/use-the-data/survey-components/8/fall-enrollment) for when to capture a student's age. For example, institutions operating on a traditional academic year calendar (semester, trimester, quarter, or 4-1-4) report Fall enrollment as of the institution's official fall reporting date or October 15. Institutions operating on a calendar that differs by program or that enrolls students on a continuous basis (referred to as program reporters) report Fall enrollment as students enrolled any time during the period August 1 and October 31.

Ages 25 and older	Count	Number	Amount	Amount
	656	54	\$ 44,800.00	\$829.63
Ages 24 and younger	Count	Number	Amount	Amount
	465	129	\$ 148,450.00	\$1,150.78
Age not available in administrative records (e.g., IPEDS, FAFSA, etc.)	Count O	Number O	Amount \$ 0.00	Amount

# **Institutional Expenditures**

Amount in (a)(2) dollars, if applicable	Amount in (a)(3) dollars, if applicable
\$0.00	\$0.00
Grants to cover student outstandi tuition, or fees.  Amount in (a)(2) dollars, if applicable \$0.00	ng account balances for costs such  Amount in (a)(3) dollars, if applicable \$0.00
_	
Amount in (a)(2) dollars, if applicable \$ 0.00	Amount in (a)(3) dollars, if applicable \$ 0.00
	Amount in (a)(2) dollars, if applicable \$0.00  and administrative costs charged (Amount in (a)(2) dollars, if applicable

Covering the cost of providing additional technology hardware to students, such as laptops or tablets, or covering the added cost of technology fees.

Amount in (a)(1) institutional dollars \$ 0.00 Explanatory Notes NA	Amount in (a)(2) dollars, if applicable \$ 0.00	Amount in (a)(3) dollars, if applicable \$ 0.00
Providing or subsidizing the c environment.	osts of high-speed internet to stude	ents or faculty to transition to an online
Amount in (a)(1) institutional dollars $\$ 0.00$	Amount in (a)(2) dollars, if applicable $\$ 0.00$	Amount in (a)(3) dollars, if applicable $$0.00$
Explanatory Notes NA		
student per room; subsidizing campus housing for students		ensity; paying for hotels or other off- vel expenses for students who need to
Amount in (a)(1) institutional dollars $\$ 0.00$	Amount in (a)(2) dollars, if applicable \$0.00	Amount in (a)(3) dollars, if applicable $$0.00$
Explanatory Notes NA		11-
Subsidizing food service to re	duce density in eating facilities, to p	rovide pre-packaged meals, or to add

hours to food service operations to accommodate social distancing.

Amount in (a)(1) institutional dollars \$0.00

Amount in (a)(2) dollars, if applicable \$0.00

Amount in (a)(3) dollars, if applicable \$0.00

Explanatory Notes	
NA	
	,

Costs related to operating additional class sections to enable social distancing, such as those for hiring more instructors and increasing campus hours of operations.

Amount in (a)(1) institutional dollars \$ 0.00

Amount in (a)(2) dollars, if applicable \$0.00

Amount in (a)(3) dollars, if applicable \$0.00

`

**Explanatory Notes** 

NA

#### Construction, Renovation, and Real Property Projects.

The Consolidated Appropriations Act, 2022 (P.L. 117-103), signed into law by President Biden on March 15, 2022, expanded the allowable uses of funds for IHEs that received funds under the HEERF (a)(2) programs (ALN 84.425J; T84.425K; 84.425L; 84.425M). Specifically, IHEs that received HEERF (a)(2) grant funds now may expend them on the acquisition of real property, renovations, or construction related to preventing, preparing for, and responding to the coronavirus. Before commencing any renovations, construction, or real property projects supported by HEERF (a)(2) grant funds, grantees must receive approval for the project from the Department.

 $Include\ in\ explanatory\ notes,\ title(s)\ of\ construction,\ renovation,\ and\ real\ property\ projects.$ 

Amount in (a)(2) dollars, if applicable \$0.00

Purchasing, leasing, or renting additional instructional equipment and supplies (such as laboratory equipment or computers) to reduce the number of students sharing equipment or supplies during a single class period and to provide time for disinfection between uses.

Amount in (a)(1) institutional dollars \$0.00

Amount in (a)(2) dollars, if applicable \$0.00

Amount in (a)(3) dollars, if applicable \$0.00

Explanatory Notes NA		
,	aining in online instruction; or payir to their regular job responsibilities.	ng additional funds to staff who are
Amount in (a)(1) institutional dollars \$ 0.00	Amount in (a)(2) dollars, if applicable $$0.00$	Amount in (a)(3) dollars, if applicable \$ 0.00
Explanatory Notes NA		
	additional equipment or software to care and a common contract of the	
Amount in (a)(1) institutional dollars \$ 0.00	Amount in (a)(2) dollars, if applicable \$ 0.00	Amount in (a)(3) dollars, if applicable \$ 0.00
Explanatory Notes		

health guidelines.

Include campus safety and operations activities here. To the extent that campus safety and operations were not evidence-based, describe those activities in the explanatory notes field.

Amount in (a)(1) institutional dollars

Amount in (a)(2) dollars, if applicable

Amount in (a)(3) dollars, if applicable

\$0.00

\$0.00

\$0.00

Explanatory Notes NA		//
adjustment due to the recent	o financial aid applicants about the o unemployment of a family member of ection 479A of the Higher Education	or independent student, or other
Amount in (a)(1) institutional dollars $\$0.00$	Amount in (a)(2) dollars, if applicable \$ 0.00	Amount in (a)(3) dollars, if applicable $\$0.00$
Explanatory Notes NA		//
Replacing lost revenue from a Please see the Department's HEERF Lost Restimate of lost revenue.		on regarding what may be appropriately included in an
Amount in (a)(1) institutional dollars $\$ 0.00$	Amount in (a)(2) dollars, if applicable \$0.00	Amount in (a)(3) dollars, if applicable $\$ 0.00$
Explanatory Notes NA		

Other Uses of (a)(1) Institutional Portion funds.

Amount in (a)(1) institutional dollars \$123,645.00

**Explanatory Notes** Instructional supplies for virtual learning, and Campus Safety and Operations. Other uses of (a)(2) or (a)(3) funds, if applicable. Amount in (a)(2) dollars, if applicable Amount in (a)(3) dollars, if applicable \$0.00 \$0.00 **Explanatory Notes** NA Annual Institutional Expenditures for each Program Amount in (a)(1) institutional dollars Amount in (a)(2) dollars, if applicable Amount in (a)(3) dollars, if applicable \$123,645.00 \$0.00 \$0.00 **Total of Institutional Annual Expenditures** Amount in all institutional dollars \$123,645.00 **Lost Revenue** Estimate how much of the lost revenue reported above came from revenue lost from each of the following sources:

These categories are the categories described in Question 3 of the HEERF Lost Revenue FAQs (March 19, 2021, available at

https://www2.ed.gov/about/offices/list/ope/heerflostrevenuefaqs.pdf).

b)

#### Academic Resources

**Estimated Amount** \$0.00

Unpaid student accounts receivable or other student account debts (including tuition, fees, and institutional charges)

**Estimated Amount** \$0.00

#### Room and board

**Estimated Amount** \$0.00

Enrollment declines, including reduced tuition, fees, and institutional charges

**Estimated Amount** \$0.00

#### Supported research

**Estimated Amount** \$0.00

#### Summer terms and camps

**Estimated Amount** \$0.00

#### Auxiliary services sources

**Estimated Amount** \$0.00

#### Cancelled ancillary events

**Estimated Amount** \$0.00

#### Disruption of food service

**Estimated Amount** \$0.00

#### **Dormitory services**

**Estimated Amount** \$0.00

#### Childcare services

**Estimated Amount** \$0.00

Use of facilities or venues, including external events such as weddings, receptions, or conferences (other than facilities associated with sectarian instruction or religious

**Estimated Amount** 

worship)

#### Bookstore revenue

**Estimated Amount** \$0.00

\$0.00

Parking revenue

Lease revenue

**Royalties** 

Other operating revenue

Total funds	(a)(1) lost revenue	Total (a)(2) lost revenue	Total (a)(3) lost revenue	TOTAL LOST REVENUE	
\$0.00		funds	funds	HEERF	
Ψ 0.00		\$0.00	\$0.00	\$0.00	
				Estimated amounts need to sum to amounts reported in 9a	
c) Briefly describe the "other operating revenue" reported above:					
В	rief description			4	



	Number of degree/certificate seeking students	Number of degree/certificate seeking students who completed a program at your institution during the reporting period	Number of degree/certificate seeking students who did not complete during the reporting period but were still enrolled at your institution (i.e., last enrollment record at the end of the reporting period is not a withdraw record)	Number of degree/certificate seeking students who did not complete and withdrew from your institution (i.e., no completion record during the reporting period and the last enrollment record at the end of the reporting period is a withdraw record)
Academic level UNDERGRADUATE STUDENTS For students in both undergraduate and graduate categories, classify as a graduate student	Number	Number	Number	Number
	592	92	470	30
Academic level GRADUATE STUDENTS For students in both undergraduate and graduate categories, classify as a graduate student	Number	Number	Number	Number
	O	0	O	0
Pell grant status (undergraduates only) PELL GRANT RECIPIENTS	Number	Number	Number	Number
	267	59	198	10

Designate the student as a Pell grant recipient if the student was a Pell grant recipient at any time within the applicable reporting period				
Pell grant status (undergraduates only) NON-PELL GRANT RECIPIENTS Designate the student as a Pell grant recipient if the student was a Pell grant recipient at any time within the applicable reporting period	Number	Number	Number	Number
	325	33	272	20
Enrollment intensity PART-TIME For students who had multiple enrollment intensities, classify as full- time	Number	Number	Number	Number
	297	36	247	14
Enrollment intensity FULL-TIME For students who had multiple enrollment intensities, classify as full- time	Number	Number	Number	Number
	295	56	223	16

^

Provide the unduplicated count of students who were enrolled at least once as a degree/certificate seeking student within the reporting period and their enrollment status at the end reporting period. The three statuses (completed, withdrawn, and still enrolled) need to add up to the total number of students enrolled.

# Enrollment status for all degree/certificate-seeking students for the current reporting period

a) Complete the following table for the applicable reporting period

	Number of degree/certificate seeking students	Number of degree/certificate seeking students who completed a program at your institution during the reporting period	Number of degree/certificate seeking students who did not complete during the reporting period but were still enrolled at your institution (i.e., last enrollment record at the end of the reporting period is not a withdraw record)	Number of degree/certificate seeking students who did not complete and withdrew from your institution (i.e., no completion record during the reporting period and the last enrollment record at the end of the reporting period is a withdraw record)
Race/ethnicity (IPEDS categories) AMERICAN INDIAN OR ALASKA NATIVE	Number	Number	Number	Number
	14	3	11	O
Race/ethnicity (IPEDS categories) ASIAN	Number	Number	Number	Number
	4	1	3	O

Race/ethnicity (IPEDS categories) BLACK OR AFRICAN AMERICAN	Number	Number	Number	Number
	18	1	15	2
Race/ethnicity (IPEDS categories) HISPANIC/LATINO	Number	Number	Number	Number
	473	73	378	22
Race/ethnicity (IPEDS categories) NATIVE HAWAIIAN OR OTHER PACIFIC ISLANDER	Number	Number	Number	Number
	2	O	2	O
Race/ethnicity (IPEDS categories) WHITE	Number	Number	Number	Number
	71	13	53	5
Race/ethnicity (IPEDS categories) TWO OR MORE RACES	Number	Number	Number	Number
	2	1	1	O
Race/ethnicity (IPEDS categories) RACE/ETHNICITY UNKNOWN	Number	Number	Number	Number
	8	O	7	1
Race/ethnicity (IPEDS categories) NONRESIDENT ALIEN	Number	Number	Number	Number
	O	O	O	O

## **Enrollment - Gender/Age**

#### **FTE Positions**

Provide the number of full-time equivalent (FTE) positions as of the listed reporting dates by IPEDS categories. (The number of FTE positions includes all staff regardless of whether the position is funded by Federal, State, local, or other funds—including instructional and non-instructional staff and contractors—and equals the sum of the number of full-time positions plus the full-time equivalent of the number of part-time positions).

#### Instructional Staff

An occupational category that is comprised of staff who are either: 1) Primarily Instruction or 2) Instruction combined with research and/or public service. The intent of the Instructional Staff category is to include all individuals whose primary occupation includes instruction at the institution.

Full-time equivalent (FTE) positions as of November 1, 2022

36

Non-Instructional Staff

Full-time equivalent (FTE) positions as of November 1, 2022

124

# **Accreditor Approval**

